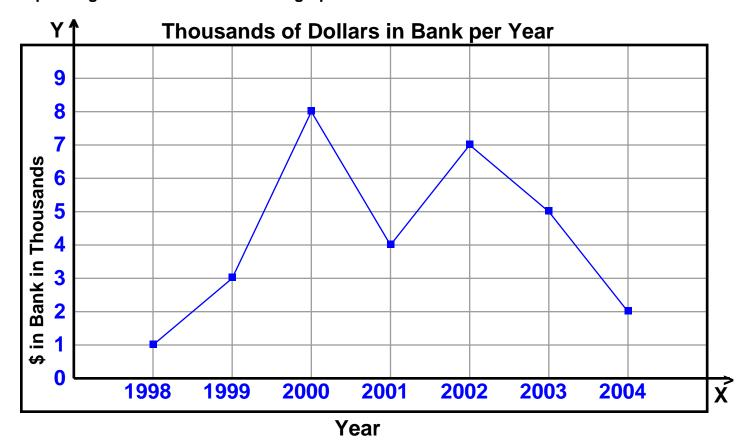
Name : _	 Score :	
Teacher:	 Date:	

## **Single Line Graph Comprehension**

Graph the given information as a line graph.



How much money in dollars were in the bank in 2002 and 1998 in total?

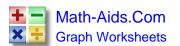
How much money in more dollars were in the bank in 2000 than in 1998?

How much money in dollars were in the bank in 2000, 2003, and 2001?

In 2005, twice the number of dollars were in the bank than from 1998-2004.

How much money in thousands of dollars were in the bank in 2005?

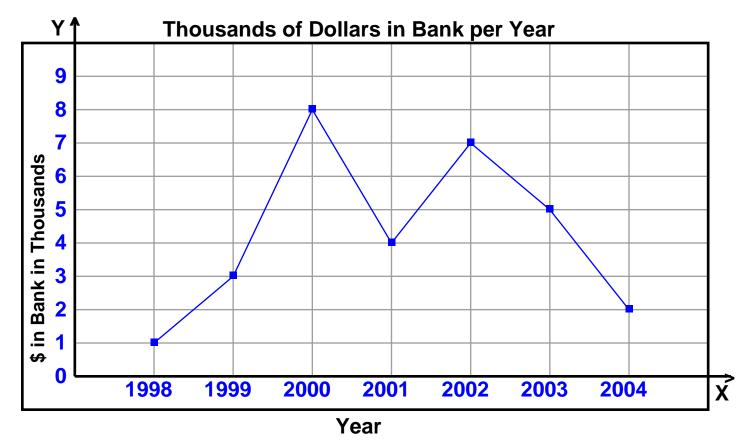
Were more dollars in the bank in 1998 or in 2001?



Name :	 Score:	
Teacher:	Date:	

## **Single Line Graph Comprehension**

Graph the given information as a line graph.



How much money in dollars were in the bank in 2002 and 1998 in total? 8000

How much money in dollars were in the bank in 2000, 2003, and 2001? 17000

In 2005, twice the number of dollars were in the bank than from 1998-2004. 60

How much money in thousands of dollars were in the bank in 2005?

Were more dollars in the bank in 1998 or in 2001?

2001

